

MODULAR URBAN BENCHES

COMPATIBLE WITH XXL POTS

	Come of the contract of the co	e Gola	
	Terra City		
		IES	
	.terracity.eu		
COMPATIB	URBAN BENCH LE WITH XXL POTS .terracity.eu	HES	

ZEBRA	4 - 23
Round Bench Zebra 95 / Zebra 120	6 - 11
Round Bench ½ Zebra 95 / ½ Zebra 120	12 -17
Oblong Bench Zebra Basic and Zebra	18 - 23

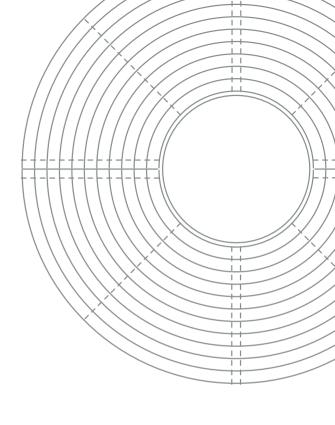
WAVE	24 - 39
Circle Set for Gianto	2
Solo Set for Gianto	2
Doble Set for Gianto	3
Triple Set for Gianto	3
Tri Set for Gianto	3
Quintus Set for Gianto	3
Elements for Sets	3



ZEBRA

Nature all around

Relax in the city center and in the surroundings of plants – it is possible thanks to the furniture from the Zebra Collection. A characteristic feature of the line are round benches, which go together with Gianto pots. An additional advantage is fabulously colorful finish. It is essential that the seat may have various color options - each rung can go in any version and their final image is not limited in any way. This can be a great idea for an arrangement of school... playgrounds, parks or estate squares. The polyethylene pot and steel seat assure that their form will remain unchanged for years as well as their resistance to the various weather conditions and mechanical damage.





ROUND BENCHES

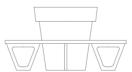
Zebra 95 / Zebra 120

A round bench, compatible with Gianto, with a half-round shape guarantees an eye-catching visual effect but also comfort of use. A steel bench and polyethylene used in the production process assure resistance, regardless of the weather conditions. The colors of each bench rung can be chosen according to your needs.



Zebra 95

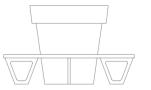
A round bench compatible with Gianto 95





Zebra 120

A round bench compatible with Gianto 120



FEATURES



a wide

range of colors



coating RAL



galvanized steel



the Gianto pot





fixings to the rough surface ground



- Choose rung colors of the bench according to your needs from our RAL palette
- Fixing to the ground (optional)
- Compatible pot-Gianto

COLORS

ARE YOU LOOKING FOR A PRODUCT IN A DIFFERENT COLOR? Ask your sales advisor about the details.



Model	Code	Dimensions [mm]	Compatibility
Zebra G95/1800 Multicolor*	TC 002 402	Ø 1820 × h 450 × d 550	Gianto 95
Zebra G95/1800 Monocolor**	TC 002 402	Ø 1820 × h 450 × d 550	Gianto 95
Zebra G95/1900 Multicolor*	TC 002 403	Ø 1900 × h 450 × d 550	Gianto 95
Zebra G95/1900 Monocolor**	TC 002 403	Ø 1900 × h 450 × d 550	Gianto 95
Zebra G120/2000 Multicolor*	TC 002 404	Ø 2000 × h 450 × d 550	Gianto 120
Zebra G120/2000 Monocolor**	TC 002 404	Ø 2000 × h 450 × d 550	Gianto 120

^{*}Multicolor - A ready set of antique colors or RAL colors

^{**}Monocolor - One selected antique color or RAL color

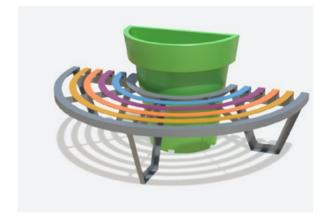




SEMI-ROUND BENCHES

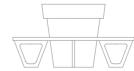
½ Zebra 95 / ½ Zebra 120

This city bench in a semicircular shape, compatible with Extravase ½, guarantees attractive visual effect and comfort of use. A steel bench and polyethylene used in the production process of the pot assure resistance, regardless of the weather conditions. Each bench rung can have any color.





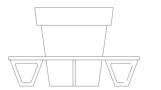
Semi-round bench compatible with Extravase ½ 80





½ Zebra 120

Semi-round bench compatible with Extravase ½ 100





FEATURES



a wide

range of colors



coating RAL



galvanized steel



the Gianto pot



rough surface



fixings to the ground

Waranty 24 months

- Choose rung colors of the bench according to your needs from our RAL palette
- Fixing to the ground (optional)
- Compatible pot Extravase 1/2 to be set against the wall

COLORS

ARE YOU LOOKING FOR A PRODUCT IN A DIFFERENT COLOR? • Ask your sales advisor about the details.



Model	Code	Dimensions [mm]	Compatibility
1/2 Zebra G95/1800 Multicolor [*]	TC 002 303	Ø 1820 × r 910 × h 450 × d 550	Extravase 1/2 80
1/2 Zebra G95/1800 Monocolor**	TC 002 303	Ø 1820 × r 910 × h 450 × d 550	Extravase 1/2 80
1/2 Zebra G95/1900 Multicolor*	TC 002 305	Ø 1900 × r 950 × h 450 × d 550	Extravase 1/2 80
1/2 Zebra G95/1900 Monocolor**	TC 002 305	Ø 1900 × r 950 × h 450 × d 550	Extravase 1/2 80
1/2 Zebra G120/2000 Multicolor*	TC 002 308	Ø 2000 × r 1000 × h 450 × d 550	Extravase 1/2 100
1/2 Zebra G120/2000 Monocolor**	TC 002 308	Ø 2000 × r 1000 × h 450 × d 550	Extravase 1/2 100

^{*}Multicolor - A ready set of antique colors or RAL colors

 ^{**}Monocolor - One selected antique color or RAL color





OBLONG BENCHES

with or without a backrest

The city bench has a unique shape and color. Steel surface guarantees durability and resistance of the bench, regardless of the weather conditions. The bench is fixed with anchors, assuring resistance to mechanical damage. Each bench rung can have any color.



Zebra Basic Horizontal

An extraordinary city bench with a horizontal set of rungs



Zebra

An ergonomic city bench with a backrest







FEATURES



a wide

range of

colors









coating RAL galvanized steel rough surface

fixings to the

ground



Waranty 24 months

- Choose rung colors of the bench according to your needs from our RAL palette
- Fixing to the ground (optional)
- Ergonomic shape of the seat

COLORS

ARE YOU LOOKING FOR A PRODUCT IN A DIFFERENT COLOR? Ask your sales advisor about the details.



Model	Code	Dimensions [mm]
Zebra Basic Multicolor* Horizontal	TC 002 309	w 1650 × h 440 × ds 580
Zebra Basic Monocolor** Horizontal	TC 002 309	w 1650 × h 440 × ds 580
Zebra Multicolor*	TC 002 307	w 1650 × d 700 × h 900 × ds 440 × hs 440
Zebra Monocolor**	TC 002 307	w 1650 × d 700 × h 900 × ds 440 × hs 440

 ^{*}Multicolor - A ready set of antique colors or RAL colors

 ^{**}Monocolor - One selected antique color or RAL color

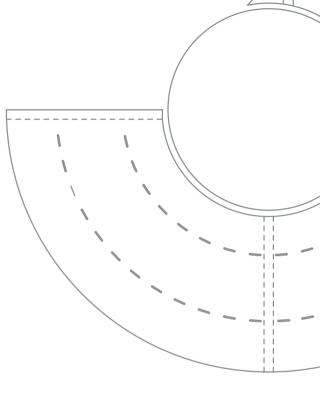




WAVE

Nature and functionality

Nature and functionality – these are the elements from which the collection of urban furniture WAVE arouse from. A consistent effect assure the Gianto pot, with its classical form and vivid colors, as well as unique seats with their colorful finish. The WAVE collection has a number of advantages – any combination of colors, container sizes and bench sizes allow to adapt the furniture to any space: from the main square to the kindergarten playground. A simple combination of each seat module provides next options of arrangement. Solid steel and resistant polyethylene guarantee the use for many years without any problems.





BENCHES WAVE

Circle, Solo, Doble, Triple, Tri, Quintus

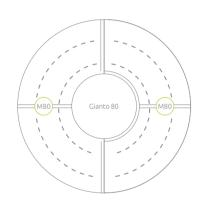
The color, attractive form, piece of nature and comfortable seat - these are the elements, which are the most significant advantages of benches from the Wave line. This innovative project is a response to modern space requirements, which is not only a piece of furniture but also a made-to-measure decorative element. A free module combination allows to create arrangements of different colors and sizes. Create some unique composition!



Circle Set for Gianto

A set of two elements: 2 x Half Bench

Compatible with pot: Gianto 80,95 and 120

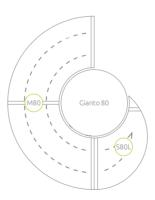






Solo Set for Gianto

A set of two elements: Half Bench & Left-Handed Pointed Bench

Compatible with pot: Gianto 80,95 and 120



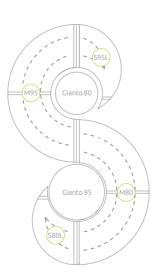




Doble Set for Gianto

A set of four elements: 2 x Half Bench & 2x Left-Handed Pointed Bench

> Compatible with pot: Gianto 80,95 and 120

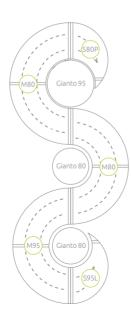



Triple Set for Gianto

A set of five elements:

3x Half Bench & & Left and
Right-Handed Pointed Bench

Compatible with pot: Gianto 80,95 and 120





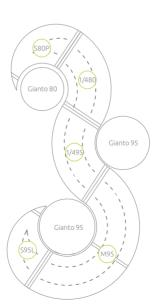


Tri Set for Gianto

A set of five elements:

1x Half Bench & 2x Quarter Bench
& & Left and Right-Handed
Pointed Bench

Compatible with pot: Gianto 80,95 and 120

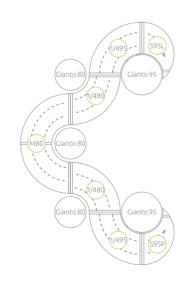


Quintus Set for Gianto

A set of five elements:

1x Half Bench & 4x Quarter Bench
& & Left and Right-Handed
Pointed Bench

Compatible with pot: Gianto 80,95 and 120





COMBINE ANY ELEMENTS

-CREATE WAVE SETS

elements for Wave sets

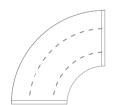






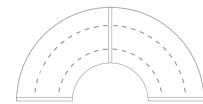
Quarter Bench for Gianto

Element of the bench in the shape of a 1/4 circle



Half Bench for Gianto

Half-rounded element
- a central part of the bench



Pointed Bench for Gianto

Element for aesthetic finishing the bench



COLORS









ARE YOU LOOKING FOR A PRODUCT IN A DIFFERENT COLOR?
Ask your sales advisor about the details.

FEATURES



compatible with the whole

collection





galvanized steel



with zinc

undercoat





ed compatible with the Gianto pot

patible with fixings to the Gianto pot ground

Waranty 24 months

- Any combination of elements personalized Wave sets
- Compatible pot- Gianto
- Fixing to the ground (optional)



Model	Code	Dimensions [mm]	Compatibility
1/4 80	TC 003 401	h 450 × d 555 × w 870	Gianto 80
1/4 95	TC 003 402	h 450 × d 555 × w 935	Gianto 95
1/4 120	TC 003 403	h 450 × d 555 × w 1000	Gianto 120
M80	TC 003 302	Ø 1740 × r 870 × h 450 × d 555	Gianto 80
M95	TC 003 301	Ø 1870 × r 935 × h 450 × d 555	Gianto 95
M120	TC 003 303	Ø 2000 × r 1000 × h 450 × d 555	Gianto 120
Pointed Bench Right-Handed S80P	TC 003 703	w 980 × y 555 × h 450 × d 555	Gianto 80
Pointed Bench Left-Handed S80L	TC 003 704	w 980 × y 555 × h 450 × d 555	Gianto 80
Pointed Bench Right-Handed S95P	TC 003 701	w 1010 × y 575 × h 450 × d 555	Gianto 95
Pointed Bench Left-Handed S95L	TC 003 702	w 1010 × y 575 × h 450 × d 555	Gianto 95
Pointed Bench Right-Handed S120P	TC 003 705	w 1225 × y 730 × h 450 × d 555	Gianto 120
Pointed Bench Left-Handed S120L	TC 003 706	w 1225 × y 730 × h 450 × d 555	Gianto 120
Circle Set (M80 + M80)	TC 003 810	Ø 1740 × h 450 × d 555	Gianto 80
Circle Set (M95 + M95)	TC 003 811	Ø 1870 × h 450 × d 555	Gianto 95
Circle Set (M120 + M120)	TC 003 812	Ø 2000 × h 450 × d 555	Gianto 120
Solo Set (S80L + M80)	TC 003 801	Ø 1740 × w 1425 × h 450	Gianto 80
Solo Set (S95L + M95)	TC 003 802	Ø 1870 × w 1510 × h 450	Gianto 95
Solo Set (S120L + M120)	TC 003 808	Ø 2000 × w 1730 × h 450	Gianto 120
Doble Set (S95L + M95 + M80 + S80L)	TC 003 803	w 1805 × l 3055	Gianto 80, 95
Triple Set (S95L + M95 + M80 + M95 + S95P)	TC 003 804	w 1805 × l 4370	Gianto 80, 95
Triple Set (S95L + M95 + M80 + M80 + S80P)	TC 003 805	w 1805 × l 4240	Gianto 80, 95
Tri Set (S95L + M95 + 1/4 95 + 1/4 80 + S80P)	TC 003 806	w 3120 × l 2760	Gianto 80, 95
Quintus Set (S95L + 1/4 95 + 1/4 80 + M80 +1/4 80 +1/4 95 + S95P)	TC 003 807	w 4300 × l 2760	Gianto 80, 95











TerraCity - a brand of Terra Group

Terra Group

create more beautiful tomorrow! ul. Gen. Józefa Sowińskiego 42a 65-419 Zielona Góra

T: +48 68 455 62 69 F.: +48 68 414 54 25 E: info@terra-uk.eu www.terra-uk.eu